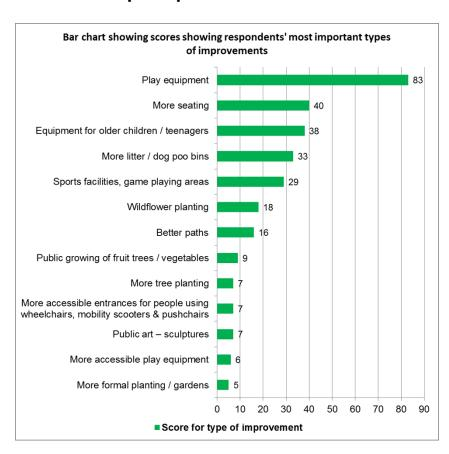
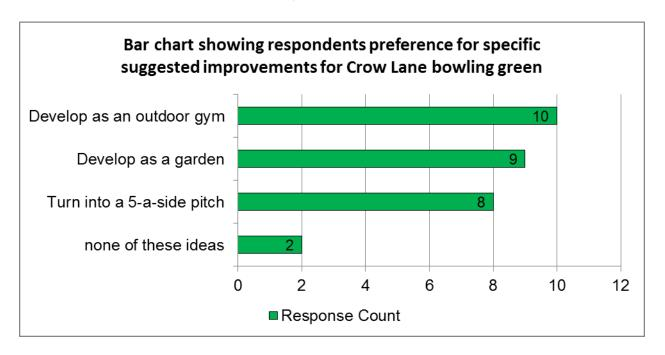


d. The preferred developments for each of these sites were:

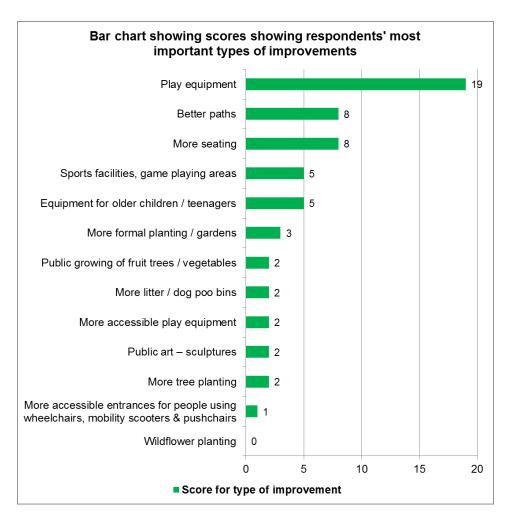
Crow Lane open space



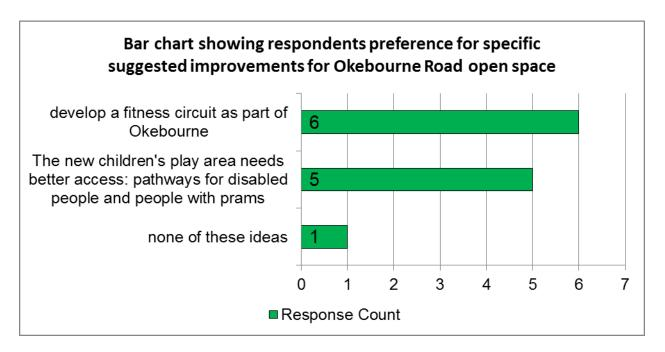
Specific proposals for the Bowling Green:



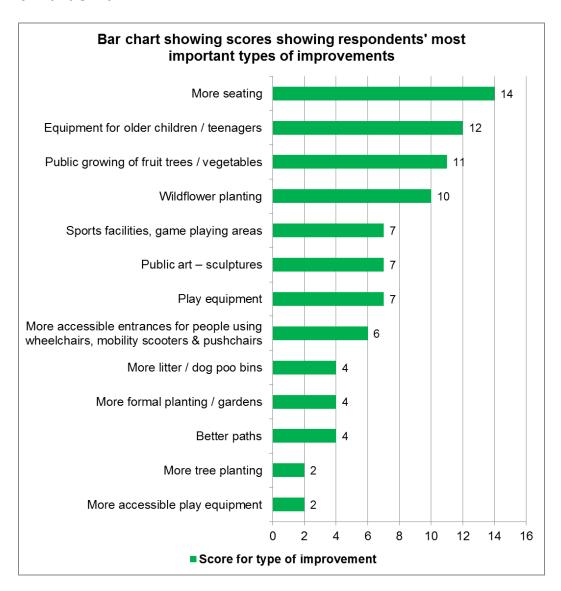
Okebourne Open Space



Specific existing proposals for Okebourne



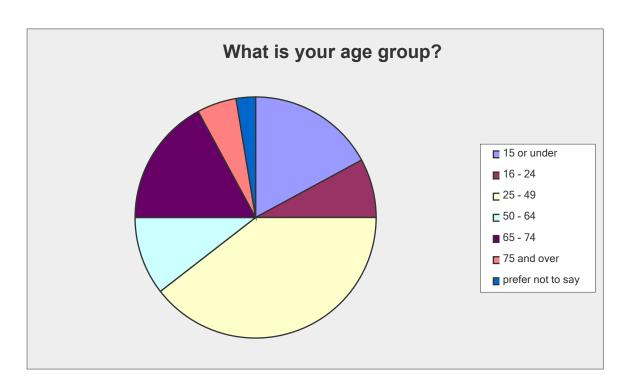
Barnards Park



Equalities and diversity information

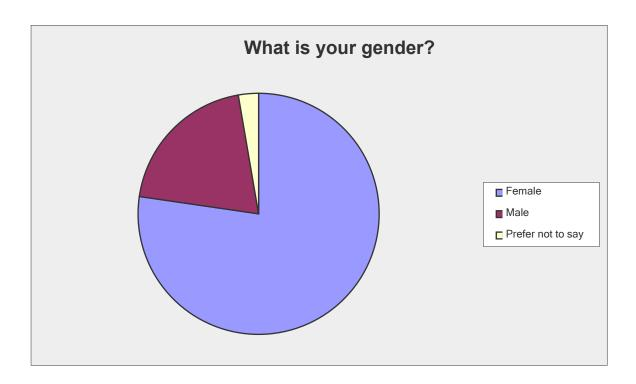
1.1. Age

What is your age group?			
Answer Options	Response Percent	Response Count	Henbury Brentry census
15 or under	17.1%	13	19.9%
16 - 24	7.9%	6	10.2%
25 - 49	39.5%	30	41.3%
50 - 64	10.5%	8	10.8%
65 - 74	17.1%	13	17.8%
75 and over	5.3%	4	17.070
prefer not to say	2.6%	2	
	red question	76	
skipp	ed question	54	



1.2. Gender

What is your gender?			
Answer Options	Response Percent	Response Count	Henbury Brentry census
Female	77.3%	58	52.9%
Male	20.0%	15	47.1%
Prefer not to say	2.7%	2	
ä	nswered question	75	
	skipped question	55	



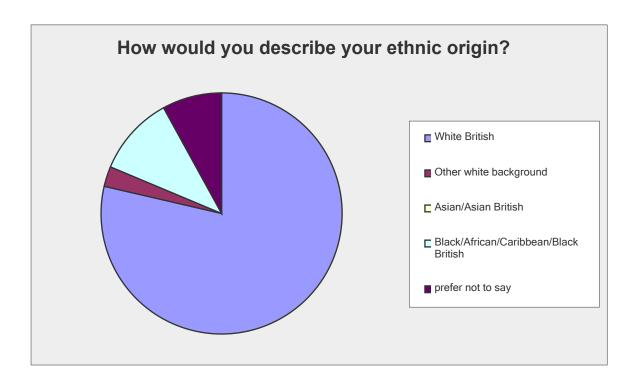
1.3. Transgender

Are you transgender? (is your gender identity different from the gender you were assigned at birth?)			
Answer Options	Response Percent	Response Count	Henbury Brentry census
Yes No Prefer not to say	0.0% 90.6% 9.4%	0 58 6	No data
	red question ed question	64 66	



1.4. Ethnic origin

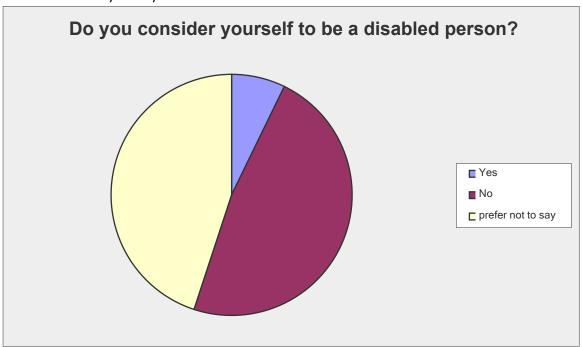
How would you describe your ethnic origin? (Please tick)			
Answer Options	Response Percent	Response Count	Henbury Brentry census
White British Other white background Asian/Asian British Black/African/Caribbean/Black British prefer not to say Other ethnic group (please use the space be want to give us more)	78.7% 2.7% 0.0% 10.7% 8.0% low if you	59 2 0 8 6	83% 4.9% 11.4%
answered question skipped question		75 55	



1.5. Disability

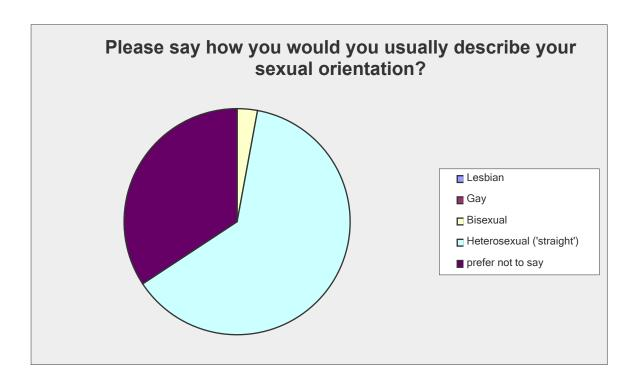
Do you consider yourself to be a disabled person?			
Answer Options	Response Percent	Response Count	Henbury Brentry census
Yes	7.2%	5	21.2%*
No	47.8%	33	
prefer not to say	44.9%	31	
an	swered question	69	
	skipped question	61	

• 2011 Census proxy data = 'People whose day-to-day activities are limited a lot' & 'People whose day-to-day activities are limited a little'



1.6. Sexual orientation

Please say how you would you usually describe your sexual orientation?			
Answer Options	Response Percent	Response Count	Henbury Brentry census
Lesbian	0.0%	0	No data
Gay	0.0%	0	
Bisexual	2.9%	2	
Heterosexual ('straight')	62.9%	44	
prefer not to say	34.3%	24	
answer	ed question	70	
skipp	ed question	60	



1.7. Religion or belief

Do you have a religion or belief?			
Answer Options	Response Percent	Response Count	Henbury Brentry census
Yes	25.0%	18	58%
No	27.8%	20	34.4%
prefer not to say	47.2%	34	8.1%
ans	wered question	72	
sl	kipped question	58	

